READY-MADE ALUMINUM BLINDS

FEATURES

- Available with: 1" (25mm), and 2" (50mm) slats.
- Wand tilters, with nickel plated zinc stems, for durability and strength.
- Cord locks with solid brass rollers in a clear polycarbonate housing.
- Aluminum Slats:
 6 guage (0.18mm).
 8 guage (0.21mm) available upon request.
- Color coordinated cords and hardware.

ADDITIONAL FEATURES

- Available in up to 96 colors (250 blinds per color, minimum).
- Perforated slats available.
- Standard with a 24mm by 26mm steel head rail and "C" channel bottom rail.
- "Curved" head rail
 1-1/2" (35mm) available —
 ideal for decorative or commercial projects.



Packaging —

- Each comes standard in a white box with Hardware Kit packet (4–6 per master carton, depending on size). Also available in UPS shippable box.
- "Bulk-packing" available for contract applications — eliminates unneeded cardboard waste, and allows for more efficient container packing. Contact us for more information.

Retail Packaging —

 Custom packaging and labeling is available for retail applications.
 Blinds can be packed in generic boxes with color labels, or fully customized to meet your needs.

Special Features —

• Bar coding, special labeling, specific requirements, and packaging is available. Our experienced staff can

help you with your order and help you make the right choices when ordering blinds.

Programs Available —

We make it easy to order blinds directly from our factory in China.

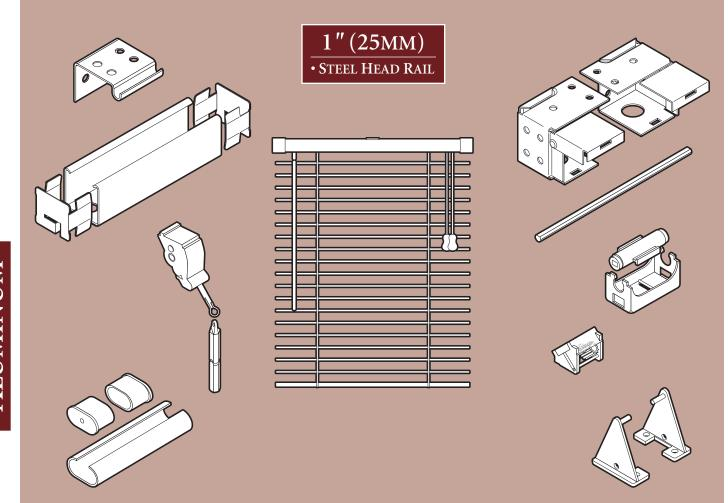
- Blinds can be ordered in 20 foot or 40 foot containers directly from our factory for the best value.
- We also offer a "Container Add-On Program."

Average Container Packing —

Aluminum blinds: 1" 2"
20 ft Container 5,000 1,800 blinds
40 ft Container 8,000 3,000 blinds

NOTE: The amounts listed above are average quantities only. Your actual quantity may vary based on actual sizes that are ordered. Go to CONTAINER PACKING for more details

READY-MADE BLINDS



HEAD RAIL	DESCRIPTION	PART NO.
Туре	Steel	25404xxx
Size	24mm x 26mm x 0.5mm (W x H x T)	
Color	Color Coordinated	
Dimensions	IB = 0.5" less than stated width; $OB = N$	et Size
Cord Lock Location	RHC (right hand cord); 4" on-center from	end
Wand Tilter Location	LHC (left hand tilt); 4" on-center from en	d
Ladder Location	6" on-center from end	
Head Rail ID Label	Made in China	

BOTTOM RAIL		
Туре	Steel; "C"-style	25405xxx
Size	20mm x 10.25mm x 0.5mm (W x H x T)	
Color	Color Coordinated	
Dimensions	IB = 0.5" less than stated width; $OB = Ne$	t Size
Lift Cord Route Hole	6" on-center from end	
Warning Label	Attached to center of bottom rail	

SLAT	
Туре	Aluminum
Size	25mm x 0.18mm
Color	Color Coordinated
Dimensions	IB = 0.5" less than stated width; $OB = Net Size$

VALANCE		
Туре	Aluminum, 2-slats	
Size	25mm x 0.18mm	
Color	Color Coordinated	
Dimensions	Cut 0.5" larger than stated blind width	

PARTS & ACCESSO	DRIES	
Cord Lock	Universal	51203000
Cord Stop	CPSC Safety Cord Stop on all lift cords	50772000
Tassels	Plastic; clear; single tassel per cord	25700000
Wand Tilter	With Zinc stem	25103000
Wand	8mm Clear Hex; typically 50% of drop	25790000

PARTS & ACCESSORIES	– cont'd	PART NO.
Installation Brackets	Box Style; left and right; hinged upwards	25414xxx
Center Support	Steel; with Zinc plating	25401000
Valance Clips	Plastic; double-slat	25740000
Bottom Rail Button	Plastic; clear	25510000
Hold Down Bracket	Plastic; clear	25630000
Tape Drum	Plastic	25302000
Tape Drum Support	Plastic; roller on right	25301000
End Brace	Metal	25402000
Bottom Rail End Plug	Plastic; clear "C"-style	25520000
Ladder	22.5mm (spacing) x 28mm (width)	
Lift Cord	1.4mm Polyester	
Cord Length	Typically 50% of drop	
Installation Brkt. Screws	4.0mm x 30mm; Hex Drive	
Hold Down Brkt. Screws	3.5mm x 16mm	

PACKAGE

Each Blind in a plastic bag; Each Blind in a white box with hardware accessory kit. Blinds up to 47" packed six blinds per master carton; Blinds over 47" packed four blinds per master carton.

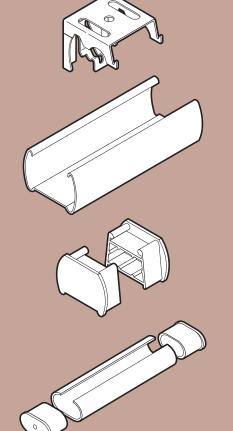
LADDERS & CORDS						
Blind Width:	<30.5"	31"+	43"+	50"+	64"+	80"+
Ladders	2	3	3	4	5	6
Cords	2	2	3	4	3	4

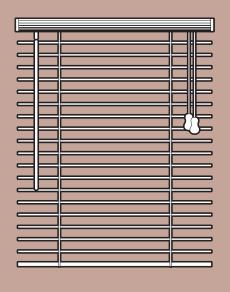
COMPONENTS BOX					
Blind Width:	<45"	45"+	56"+	80"+	
Installation Brackets (pair)	1pr	1pr	1pr	1pr	
Installation Bracket Screws	8	10	12	14	
Hold Down Brackets	2	2	2	2	
Hold Down Bracket Screws	4	4	4	4	
Valance Clips	2	3	4	4	
Center Support(s)	0	1	2	3	
			1" A	Juminum	(rev: 08-0312)



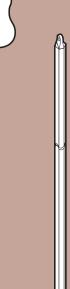














BOTTOM RAIL		
Туре	Steel; "C"-style	25405xxx
Size	20mm x 10.25mm x 0.5mm (W x H x T)	
Color	Color Coordinated	
Dimensions	IB = 0.5" less than stated width; $OB = Ne$	t Size
Lift Cord Route Hole	6" on-center from end	
Warning Label	Attached to center of bottom rail	

SLAT	
Туре	Aluminum
Size	25mm x 0.18mm
Color	Color Coordinated
Dimensions	IB = 0.5" less than stated width; OB = Net Size

PARTS & ACCESSORIES	\$	
Cord Lock	35mm Universal	
Cord Stop	CPSC Safety Cord Stop on all lift cords	50772000
Tassels	Plastic; clear; single tassel per cord	25700000
Wand Tilter	With plastic stem	
Wand	8mm Clear Hex; typically 50% of drop	25790000
Installation Brackets	35mm Universal	
Bottom Rail Anchor	Plastic; clear	25510000

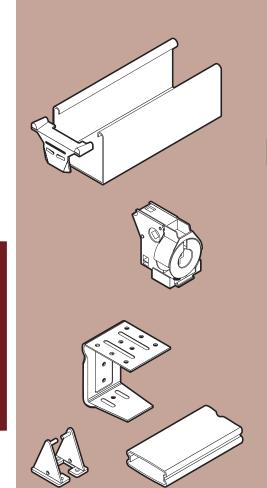
PARTS & ACCESSORIES	– cont'd	PART NO.
Hold Down Bracket	Plastic; clear	25630000
Tape Drum	Plastic	
Tape Drum Support	Plastic; roller on right	
End Brace	Plastic	
Bottom Rail End Plug	Plastic; clear "C"-style	25520000
Ladder	22.5mm (spacing) x 28mm (width)	
Lift Cord	1.4mm Polyester	
Cord Length	Typically 50% of drop	
Installation Brkt. Screws	4.0mm x 30mm; Hex Drive	
Hold Down Brkt. Screws	3.5mm x 16mm	

PACKAGE	
	Each Blind in a plastic bag;
	Each Blind in a white box with hardware accessory kit.
	Blinds up to 47" packed six blinds per master carton;
	Blinds over 47" packed four blinds per master carton

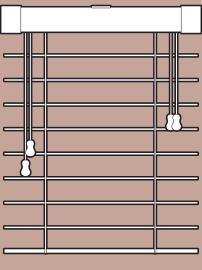
LADDERS & CORDS						
Blind Width:	<30.5"	31"+	43"+	50"+	64"+	80"+
Ladders	2	3	3	4	5	6
Cords	2	2	3	4	3	4

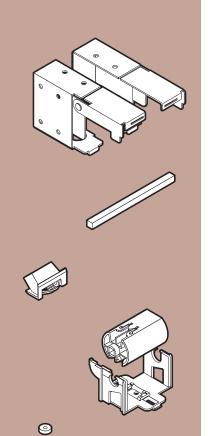
Blind Width:	<45"	45"+	56"+	80"+	
Installation Brackets (pair)	1pr	1pr	1pr	1pr	
Installation Bracket Screws	8	10	12	14	
Hold Down Brackets	2	2	2	2	
Hold Down Bracket Screws	4	4	4	4	
Center Support(s)	0	1	2	3	
		1" ALUMINI	JM – 35mm (Curved HR (re	v: 08-0213

READY-MADE BLINDS



2" (50MM) • HIGH-PROFILE HEAD RAIL





HEAD RAIL	DESCRIPTION	PART NO.
Type	Steel; High Profile	50404xxx
Size	58mm x 51mm x 0.5mm (W x H x T)	
Color	Color Coordinated	
Dimensions	IB = 0.5" less than stated width; $OB = Ne$	et Size
Cord Lock Location	RHC (right hand cord); 3.5" on-center from	m end
Tilter Location	LHC (left hand tilt); 3.5" on-center from e	nd
Ladder Location	6" on-center from end	
Head Rail ID Label	Made in China	

BOTTOM RAIL	
Туре	Steel; Locked Seam
Size	50.8mm x 16mm
Color	Color Coordinated
Dimensions	IB = 0.5" less than stated width; OB = Net Size
Lift Cord Route Hole	6" on-center from end
Warning Label	Attached to center of bottom rail

SLAT	
Туре	Aluminum
Size	50mm x .18mm
Color	Color Coordinated
Dimensions	IB = 0.5" less than stated width; OB = Net Size

VALANCE	
Туре	Aluminum; 2-slats
Size	50mm x .18mm
Color	Color Coordinated
Dimensions	Cut 0.5" larger than stated blind width

PARTS & ACCESSORIE	ES .	
Cord Lock	Plastic	50203000
Cord Stop	CPSC Safety Cord Stop on all lift cords	50772000
Tassels	Plastic; single tassel per cord	50912xxx
Cord Tilter	Plastic; small punch; zinc gear (4mm)	50115004
Installation Brackets	Color Coordinated	50403xxx

PARTS & ACCESSORIES	– cont'd	PART NO.
Center Support	Metal	50401000
Valance Clips	Plastic; double-slat	50744000
Bottom Rail Button	Wood	50510000
Hold Down Brackets	Plastic, clear	50630000
Tape Drum	Plastic; with shoulders (4mm)	50303204
Tape Drum Support	Plastic; with roller on right	50304211
End Brace	Metal	50402000
Tilt Rod	Steel (4mm)	50803004
Ladder	44mm (spacing) x 54mm (width)	
Lift Cord	2.0mm Polyester; CPSC safety stop on	all lift cords
Cord Length	Typically 50% of drop	
Installation Brkt Screws	4.0mm x 30mm; Hex Drive	
Hold Down Brkt Screws	3.5mm x 16mm	

PACKAGE

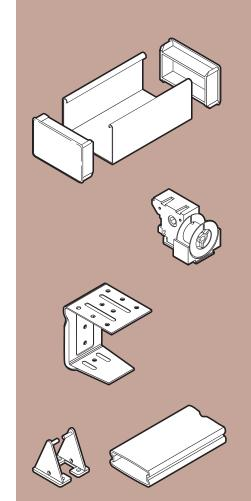
Each Blind in a plast

Each Blind in a plastic bag; Each Blind in a white box with hardware accessory kit. Blinds up to 47" packed six blinds per master carton; Blinds over 47" packed four blinds per master carton.

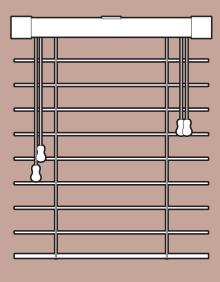
LADDERS & CORDS					
Blind Width — up to:	<32.5"	33"	50"	72.5"+	
Ladders	2	3	5	6	
Cords	2	2	3	4	

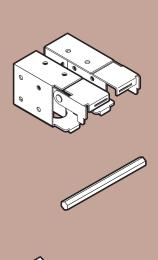
COMPONENTS BOX					
Blind Width — up to:	<32.5"	33"	50"	72.5"+	
Installation Brackets	1 pr	1 pr	1 pr	1 pr	
Installation Bracket Screws	8	10	12	14	
Hidden Valance Clips	2	3	3	4	
Center Support	0	1	2	3	
Hold Down Bracket	2	2	2	2	
Hold Down Bracket Screws	4	4	4	4	
			2" Alur	minum - HP (rev:	08-0213)

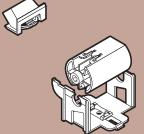














404xxx
+04888

BOTTOM RAIL	
Туре	Steel; Locked Seam
Size	50.8mm x 16mm
Color	Color Coordinated
Dimensions	IB = 0.5" less than stated width; OB = Net Size
Lift Cord Route Hole	6" on-center from end
Warning Label	Attached to center of bottom rail

SLAT	
Туре	Aluminum
Size	50mm x .18mm
Color	Color Coordinated
Dimensions	IB = 0.5" less than stated width; OB = Net Size

VALANCE		
Type	Aluminum; 2-slats	
Size	50mm x .18mm	
Color	Color Coordinated	
Dimensions	Cut 0.5" larger than stated blind width	

PARTS & ACCESSORIE	S	
Cord Lock	Plastic	51203000
Cord Stop	CPSC Safety cord stop; on all lift cords	50772000
Tassels	Plastic; single tassel per cord	50912xxx
Cord Tilter	Plastic; zinc gear (4mm)	51114004
Installation Brackets	Color Coordinated	51403xxx

PARTS & ACCESSORIES	– cont'd	PART NO.
Center Support	Metal	51401000
Valance Clips	Plastic; double-slat	50744000
Bottom Rail Button	Plastic	50510000
Hold Down Brackets	Plastic; clear	50630000
Tape Drum	Plastic; with shoulders (4mm)	51303204
Tape Drum Support	Plastic	51308000
End Brace	Metal	51402000
Tilt Rod	Hex (4mm)	35820004
Ladder	44mm (spacing) x 54mm (width)	
Lift Cord	1.8mm Polyester	
Cord Length	Typically 50% of drop	
Installation Brkt Screws	4.0mm x 30mm; Hex Drive	
Hold Down Brkt Screws	3.5mm x 16mm	

PACKAGE
Each Blind in a plastic bag;
Fack Direction a collection become the

Each Blind in a white box with hardware accessory kit. Blinds up to 47" packed six blinds per master carton; Blinds over 47" packed four blinds per master carton.

LADDERS & CORDS					
Blind Width — up to:	<32.5"	33"	50"	72.5"+	
Ladders	2	3	5	6	
Cords	2	2	3	4	

COMPONENTS BOX					
Blind Width — up to:	<32.5"	33"	50"	72.5"+	
Installation Brackets	1 pr	1 pr	1 pr	1 pr	
Installation Bracket Screws	8	10	12	14	
Hidden Valance Clips	2	3	3	4	
Center Support	0	1	2	3	
Hold Down Bracket	2	2	2	2	
Hold Down Bracket Screws	4	4	4	4	
2" Aluminum - LP (rev: 08-031;				08-0313)	

READY-MADE BLINDS